

General Member Meeting Treasurer's / Audit and Finance Committee Report

September 30, 2021

Confidential – For ASALH Internal Purposes Only

1



- Statement of Financial Position (Assets, Liabilities, Net Assets)
- Statement of Activities (Revenues, Expenses, Changes in Net Assets)
- Changes in Net Assets 2013-2020
- Other (if time permits)
 - Cash Reserves
 - Program Profitability
 - Publications
 - Budget
 - Financial Accomplishments



Statement of Financial Position

	(U	naudited)	(U	naudited)	(Audited)	(Audited)
	6	/30/2021	6	/30/2020	12/31/2020	12/31/2019
ASSETS						
Current Assets						
Cash - Operating Account	\$	686,533	\$	349,557	\$ 539,341	\$ 108,135
Cash - Reserves		231,291		230,572	230,993	167,604
Accounts Receivable		3,412		5,412	25,547	98,332
Prepaid Expenses and Other Assets		3,000		6,964	13,650	21,023
Total Current Assets		924,236		592,505	809,531	395,094
TOTAL ASSETS	\$	924,236	\$	592,505	\$ 809,531	\$ 395,094



Stmt of Financial Position (Cont.)

	(Ur	audited)	(U	naudited)	(/	Audited)	(/	udited)
	6/:	30/2021	6	/30/2020	12	/31/2020	12	/31/2019
Oursent Lishilition								
Current Liabilities								
Accounts Payable	\$	2,543	\$	4,128	\$	15,457	\$	15,614
SBA PPP Loan Payable		-		62,300		62,300		-
Accrued Expenses		12,104		8,919		913		8,915
Refundable Advances		66,223		35,655		17,164		-
Deferred Revenue		270		17,357		71,817		87,235
Total Current Liabilities		81,140		128,359		167,651		111,764
TOTAL LIABILITIES		81,140		128,359		167,651		111,764
NET ASSETS								
With Donor Restrictions		201,681		100,000		234,352		-
Without Donor Restrictions		641,415		364,146		407,528		283,330
TOTAL LIABILITIES AND NET ASSETS	\$	924,236	\$	592,505	\$	809,531	\$	395,094
Net Assets to Total Assets Confidential – For ASALH Internal Pu		91%		78%		79%		72%

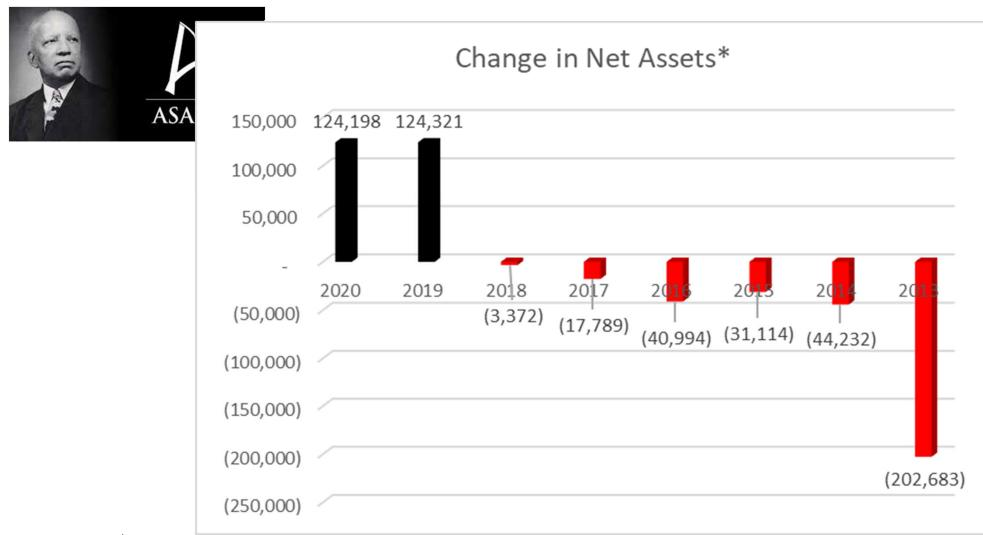
A

Statement of Activities

	(Unaudited)	(Unaudited)	(Audited)	(Audited)	Pct	Pct
ASALH	6/30/2021	6/30/2020	12/31/2020	12/31/2019	12/31/2020	12/31/2019
REVENUE						
Membership Dues	\$ 169,990	\$ 122,730	\$ 180,120	\$ 203,685	12%	13%
Branch Contributions	7,270	4,770	13,775	10,205	1%	1%
General Contributions	68,661	53,285	232,419	63,286	16%	4%
Grants	70,696	285,210	504,750	406,315	34%	26%
SBA PPP Revenue	62,300	-	-	-	0%	0%
Annual Conference (In-Person)	-	-	-	481,114	0%	31%
Virtual Conference	16,970	1,100	90,365	-	6%	0%
Black History Month Luncheon	248,443	215,536	224,202	179,513	15%	12%
Publications	103,497	111,998	211,927	196,098	14%	13%
ASALH Store	1,270	2,050	2,570	3,666	0%	0%
Other Income	15,080	5,773	9,950	7,266	1%	0%
Total Revenue	764,177	802,452	1,470,078	1,551,148	100%	100%

	(Unaudited)	(Unaudited)	(Audited)	(Audited)	Γ
ASALH	6/30/2021	6/30/2020	12/31/2020	12/31/2019	
EXPENSES					
Program Expenses	395,779	492,303	787,617	1,275,045	
Management & General Expenses	98,789	92,374	234,056	105,055	
Development Expenses	68,393	36,959	89,855	46,727	
Total Expenses	562,961	621,636	1,111,528	1,426,827	_
Change in Net Assets	201,216	180,816	358,550	124,321	;
Net Assets, Beginning of Year	641,880	283,330	283,330	159,009	
Net Assets, End of Period	\$ 843,096	\$ 464,146	\$ 641,880	\$ 283,330	-
Program Exp to Total Revenue Ratio	52%	61%	54%	82%	

	(Audited)	(Audited)	Pct	Pct
ASALH	12/31/2020	12/31/2019	12/31/2020	12/31/2019
Program Services				
National Conference	95,149	418,952	9%	29%
Black History Month Luncheon	178,619	165,152	16%	12%
Member Services	120,517	177,302	11%	12%
Publications	149,773	121,291	13%	9%
NPS Grant	134,643	181,577	12%	13%
Other Events and Grants	108,916	210,771	10%	15%
Total Program Services	787,617	1,275,045	71%	89%
Support Services				
Management and General	234,056	105,055	21%	7%
Fundraising	89,855	46,727	8%	3%
Total Support Services	323,911	151,782	29%	11%
Total Expenses	1,111,528	1,426,827	100%	100%



* 2020 excludes \$234,352 increase in net assets from donor restrictions accounting change



Backup Slides



Cash Reserves

- Organizations must build up reserve funds to remain solvent.
- In the years that ASALH did not have a balanced budget, cash was used to cover expenses that exceeded revenues.
- A commonly used reserve goal is 3-6 months' expenses.
- ASALH's goal is to building up the cash reserves balance.




Program Profitability

		2020	
Programs	Revenue	Expenses	Net Change
Virtual Conference	\$ 90,365	\$95,149	(\$4,784)
Publications	211,927	149,773	62,154
Black History Month Luncheon	224,202	178,619	45,583
Membership Services	180,120	120,517	59,603
		2019	
Programs	Revenue	Expenses	Net Change
National Conference	\$481,114	\$418,952	\$62,162
Publications	196,098	121,291	74,807
Black History Month Luncheon	179,513	165,152	14,361
Membership Services	203,685	177,302	26,383

Confidential – For ASALH Internal Purposes Only

11



Publications – JAAH Royalty Revenue

	Contract					
	Minimum		Actual	Diff		
2018	\$	100,000	\$ 124,413	\$	24,413	
2019	\$	103,350	\$ 126,747	\$	23,397	
2020	\$	106,740	\$ 128,375	\$	21,635	
2021	\$	110,172	TBD		TBD	
2022	\$	113,647	TBD		TBD	



Publications Profitability – 2018

	Books	JAAH	BHB	Fire!!!	Other	Total
REVENUE						
Subscription Services	\$ -	\$ 27,902	\$ 23,043	\$ 10,284	\$-	\$ 61,229
Royalties	756	125,929	1,926	-	-	128,611
Books	5,837	-	-	-	-	5,837
Journal Ads	-	337	-	-	-	337
Posters	-	-	-	-	4,659	4,659
DVDs/Other	-	-	-	-	30	30
BHM Learning Resource Package	-	-	-	-	1,880	1,880
Total Publications Revenue	6,593	154,168	24,969	10,284	6,569	202,583
EXPENSES						
Consultants	-	25,000	12,000	12,000	-	49,000
Editorial Assistant	-	9,366	-	-	-	9,366
Advertising	-	-	-	-	200	200
Postage	13	3,164	3,709	-	331	7,217
Printing & Reproduction	3,236	13,871	11,305	11,829	1,469	41,710
Publications Salary & Wages	-	-	-	-	54,608	54,608
Publications Indirect Allocation	-	-	-	-	78,802	78,802
Total Publications Expenses	3,249	51,401	27,014	23,829	135,410	240,903
Net Income (Loss)	\$ 3,344	\$ 102,767	\$ (2,045)	\$ (13,545)	\$ (128,841)	\$ (38,320)



Publications Profitability – 2019

	Books	JAAH	BHB	Fire!!!	Other	Total
REVENUE						
Subscription Services	\$ -	\$ 640	\$ 35,411	\$-	\$-	\$ 36,051
Royalties	2,409	126,747	5,581	-	-	134,737
Books	18,916	-	-	-	-	18,916
Posters	-	-	-	-	4,010	4,010
DVDs/Other	-	-	-	-	350	350
BHM Learning Resource Package	-	-	-	-	2,033	2,033
Total Publications Revenue	21,325	127,387	40,992	•	6,393	196,097
EXPENSES						
Consultants	-	10,000	12,000	-	-	22,000
Editorial Assistant	-	525	-	-	-	525
Fulfillment Fees	-	-	-	-	-	-
Postage	150	-	3,307	-	1,473	4,930
Printing & Reproduction	12,251	300	6,834	60	6,680	26,125
Publications Salary & Wages	-	-	-	-	33,433	33,433
Publications Indirect Allocation	-	-	-	-	34,277	34,277
Total Publications Expenses	12,401	10,825	22,141	60	75,863	121,290
Net Income (Loss)	\$ 8,924	\$ 116,562	\$ 18,851	\$ (60)	\$ (69,470)	\$ 74,807




Publications Profitability – 2020

	Books	JAAH	BHB	Fire!!!	Other	Total
REVENUE						
Subscription Services		\$ 600	\$ 39,387	\$ 17,277		\$ 57,264
Royalties	2,827	128,375	1,713			132,915
Books	2,223					2,223
Posters					10,092	10,092
DVDs/Other					130	130
BHM Learning Resource Package					9,303	9,303
Total Publications Revenue	5,050	128,975	41,100	17,277	19,525	211,927
EXPENSES						
Consultants		25,000	12,000	12,000		49,000
Editorial Assistant			606	1,413	68	2,087
Supplies & Other					232	232
Postage	81		995		2,156	3,232
Printing & Reproduction	999		14,991		992	16,982
Publications Salary & Wages					42,350	42,350
Publications Indirect Allocation					35,890	35,890
Total Publications Expenses	1,080	25,000	28,592	13,413	81,688	149,773
Net Income (Loss)	\$ 3,970	\$ 103,975	\$ 12,508	\$ 3,864	\$ (62,163)	\$ 62,154



2021 Budget

	2021 Budget	2020 Budget
REVENUE		
Membership Dues	\$ 178,000	\$ 188,415
General Contributions	114,000	57,720
Grants	955,000	275,000
SBA PPP Revenue	62,300	67,300
Virtual Conference	126,000	35,000
Black History Month Luncheon	100,000	216,585
Publications	182,500	173,000
ASALH Store	2,000	1,500
Other Income	1,150	1,500
Total Revenue	1,720,950	1,016,020
EXPENSES		
Program Expenses	1,425,000	793,220
Management & General Expenses	157,000	114,900
Development Expenses	138,950	107,900
Total Expenses	1,720,950	1,016,020
Change in Net Assets		-



Financial Accomplishments

- Current Best Practices
 - ✓ Achieved Profitability
 - ✓ Annual financials audited and 990 prepared by independent auditors
 - ✓ Conflict of Interest Policy
 - ✓ Records Retention and Destruction Policy

• Improvement Targets

- □ Financial resources and segregation of duties
- □ Financial efficiency and performance
- Public transparency
 - Annual Report
 - Donor Privacy Policy
 - Audit and 990 Accessibility



Corporate Sponsors/Partners

- Conference: <u>https://asalh.org/conference/sponsors/</u>
- Luncheon: <u>https://asalh.org/annual-black-history-luncheon/2020-</u> <u>sponsors/</u>
- Partners: <u>https://asalh.org/about-us/partnerships/</u>
- Support: <u>https://asalh.org/project/support-asalh-with-amazon-smiles/</u>